For the Period: 01/01/2018 to 12/31/2022

Coverage: All

Client Name: The School District of Greenville County

Policy Number: GL - 150324

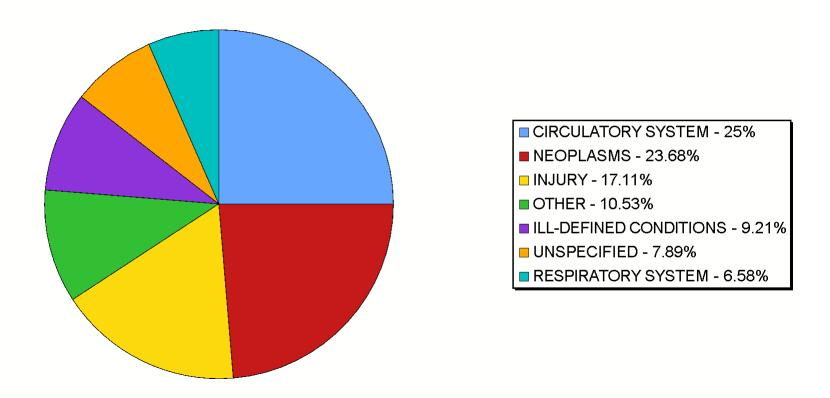
Start Of Incurral Period	01/01/2018	01/01/2019	01/01/2020	01/01/2021	01/01/2022	
End Of Incurral Period	12/31/2018	12/31/2019	12/31/2020	12/31/2021	12/31/2022	Total
Number of Months	12	12	12	12	12	60
Average Lives	18,894	19,133	19,312	19,444	19,806	19,318
Paid Premium	\$223,245	\$215,325	\$221,518	\$218,855	\$217,950	\$1,096,893
Paid Claims	\$117,769	\$133,500	\$114,851	\$308,815	\$190,000	\$864,934
IBNR					\$33,022	\$33,022
Open Claims Reserves	\$0	\$0	\$0	\$0	\$0	\$0
Incurred Claims	\$117,769	\$133,500	\$114,851	\$308,815	\$223,022	\$897,956
Paid Premium Loss Ratio	53%	62%	52%	141%	102%	82%
Open Claim Count	0	0	0	0	0	0
Closed Claim Count	10	10	9	23	15	67
Total Claims	10	10	9	23	15	67

Coverage: All

Client Name: The School District of Greenville County

Policy Number: GL - 150324

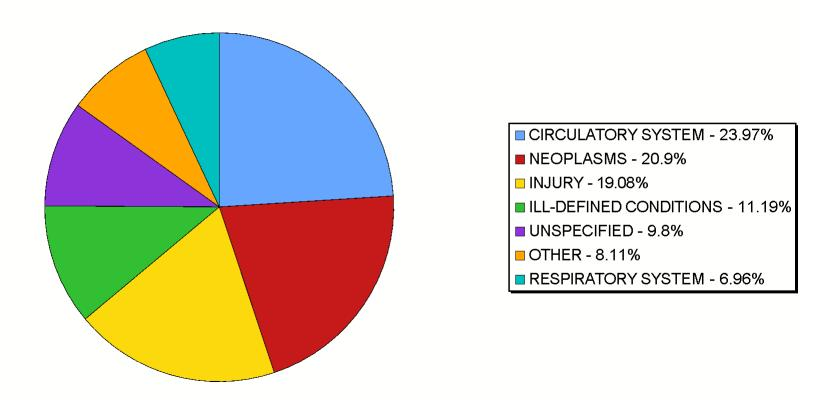
Claim Count by Diagnostic Category



Coverage: All

Client Name: The School District of Greenville County Policy Number: GL - 150324

Total Paid Claims by Diagnostic Category



For the Period: 01/01/2018 to 12/31/2022

Coverage: Basic AD\&D Policy Number: GL - 150324

Client Name: The School District of Greenville County

Start Of Incurral Period	01/01/2018	01/01/2019	01/01/2020	01/01/2021	01/01/2022	
End Of Incurral Period	12/31/2018	12/31/2019	12/31/2020	12/31/2021	12/31/2022	Total
Number of Months	12	12	12	12	12	60
Average Lives	8,968	9,083	9,182	9,265	9,466	9,193
Paid Premium	\$10,762	\$10,899	\$14,904	\$16,641	\$17,009	\$70,215
Paid Claims	\$0	\$15,000	\$0	\$30,000	\$0	\$45,000
IBNR					\$33,022	\$33,022
Open Claims Reserves	\$0	\$0	\$0	\$0	\$0	\$0
Incurred Claims	\$0	\$15,000	\$0	\$30,000	\$33,022	\$78,022
Paid Premium Loss Ratio	0%	138%	0%	180%	194%	111%
Open Claim Count	0	0	0	0	0	0
Closed Claim Count	0	1	0	2	1	4
Total Claims	0	1	0	2	1	4

Claim count and paid claims charts are not available for cases where there are less than 20 claims incurred for the time period requested.

For the Period: 01/01/2018 to 12/31/2022

Coverage: Basic Life

Policy Number: GL - 150324

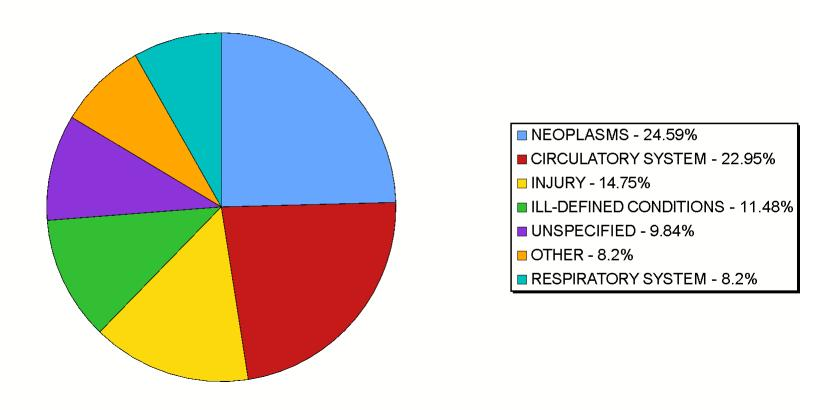
Client Name: The School District of Greenville County

Start Of Incurral Period	01/01/2018	01/01/2019	01/01/2020	01/01/2021	01/01/2022	
End Of Incurral Period	12/31/2018	12/31/2019	12/31/2020	12/31/2021	12/31/2022	Total
Number of Months	12	12	12	12	12	60
Average Lives	8,968	9,083	9,182	9,265	9,466	9,193
Paid Premium	\$43,047	\$48,905	\$74,521	\$83,206	\$85,045	\$334,723
Paid Claims	\$101,269	\$111,750	\$109,851	\$265,565	\$180,000	\$768,434
IBNR					\$33,022	\$33,022
Open Claims Reserves	\$0	\$0	\$0	\$0	\$0	\$0
Incurred Claims	\$101,269	\$111,750	\$109,851	\$265,565	\$213,022	\$801,456
Paid Premium Loss Ratio	235%	229%	147%	319%	250%	239%
Open Claim Count	0	0	0	0	0	0
Closed Claim Count	8	8	8	18	12	54
Total Claims	8	8	8	18	12	54

Coverage: Basic Life Policy Number: GL - 150324

Client Name: The School District of Greenville County

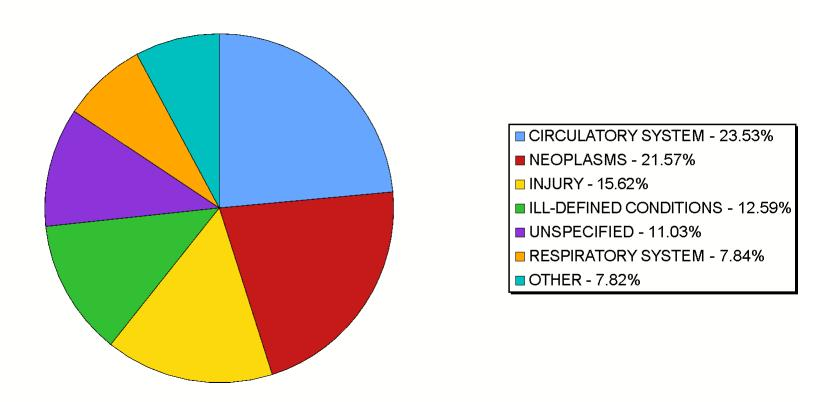
Claim Count by Diagnostic Category



Coverage: Basic Life Policy Number: GL - 150324

Client Name: The School District of Greenville County

Total Paid Claims by Diagnostic Category



For the Period: 01/01/2018 to 12/31/2022

Coverage: Dependent Life

Policy Number: GL - 150324

Client Name: The School District of Greenville County

Start Of Incurral Period	01/01/2018	01/01/2019	01/01/2020	01/01/2021	01/01/2022	
End Of Incurral Period	12/31/2018	12/31/2019	12/31/2020	12/31/2021	12/31/2022	Total
Number of Months	12	12	12	12	12	60
Average Lives	420	365	349	322	284	348
Paid Premium	\$18,968	\$6,338	\$7,331	\$6,757	\$5,955	\$45,349
Paid Claims	\$1,500	\$0	\$5,000	\$13,250	\$10,000	\$29,750
IBNR					\$33,022	\$33,022
Open Claims Reserves	\$0	\$0	\$0	\$0	\$0	\$0
Incurred Claims	\$1,500	\$0	\$5,000	\$13,250	\$43,022	\$62,772
Paid Premium Loss Ratio	8%	0%	68%	196%	722%	138%
Open Claim Count	0	0	0	0	0	0
Closed Claim Count	1	0	1	3	2	7
Total Claims	1	0	1	3	2	7

Claim count and paid claims charts are not available for cases where there are less than 20 claims incurred for the time period requested.

For the Period: 01/01/2018 to 12/31/2022

Coverage: Supplemental Life

Client Name: The School District of Greenville County

Policy Number: GL - 150324

Start Of Incurral Period	01/01/2018	01/01/2019	01/01/2020	01/01/2021	01/01/2022	
End Of Incurral Period	12/31/2018	12/31/2019	12/31/2020	12/31/2021	12/31/2022	Total
Number of Months	12	12	12	12	12	60
Average Lives	538	602	599	592	591	584
Paid Premium	\$150,469	\$149,182	\$124,763	\$112,252	\$109,941	\$646,607
Paid Claims	\$15,000	\$6,750	\$0	\$0	\$0	\$21,750
IBNR					\$33,022	\$33,022
Open Claims Reserves	\$0	\$0	\$0	\$0	\$0	\$0
Incurred Claims	\$15,000	\$6,750	\$0	\$0	\$33,022	\$54,772
Paid Premium Loss Ratio	10%	5%	0%	0%	30%	8%
Open Claim Count	0	0	0	0	0	0
Closed Claim Count	1	1	0	0	0	2
Total Claims	1	1	0	0	0	2

Claim count and paid claims charts are not available for cases where there are less than 20 claims incurred for the time period requested.